

VANDERBILT UNIVERSITY Office of the UNIVERSITY REGISTRAR

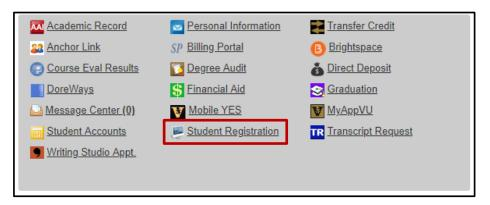
YES User Guide

COVID-19 Testing Time Block Enrollment - Owen Module IV

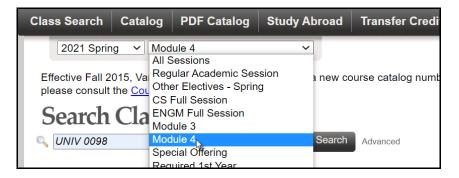
A guide to adding a COVID-19 testing time block to the cart and enrolling from the class cart. Enrollment is available through the Student Registration application in the YES suite of applications.

Adding a COVID-19 Testing Time Block to the Cart

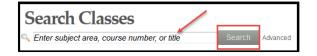
1. On the student landing page, click **Student Registration**.



2. Select Module 4 from the session drop-down menu.



3. Enter UNIV 0098 into the text box and click Search.



4. To add the class to your cart, click the 📰 icon or select Add to Cart from the Class Detail page.

University Courses									
UN	UNIV 0098: COVID-19 Weekly Test (G/P) Mod								
401	0.0 hrs	Laboratory	• 0/10	U	07:00a - 07:30a 03/16/2021 - 04/30/2021	DRWII Recreation Center	Staff	Ð	
402	0.0 hrs	Laboratory	• 0/10	U	07:30a - 08:00a 03/16/2021 - 04/30/2021	DRWII Recreation Center	Staff	Ð	

Enrolling from the Class Cart

1. To register, click on the drop-down arrow to the left of the class and select Enroll.

Class Car	t «»						
UNIV 0098: COV	ID-19 Weekly Tes Laboratory	t (G/P) 0/100	U	07:00a - 07:30a	DRWII Recreation Center	Staff	20
Do Not Enroll							

2. Click Submit to enroll.

UNIV 0098: COVID-19 Weekly Test (G/P)								
EV 01	0.0 hrs	Laboratory	0/100	U	07:00a - 07:30a	DRWII Recreation Center	Staff	*
Submit								

3. If registration is successful, you will receive a confirmation message on the bottom right corner. If registration is not successful, an error message will appear with the reason why.

NOTE: If you are enrolled in a class that has a time listed in YES, you will not be able to register in a COVID-19 Testing Time Block at the same time, even if the class in which you are enrolled is being offered asynchronously.

Please contact the YES Help Line at <u>yes@vanderbilt.edu</u> or 615-343-4306 if you have questions or need additional assistance.