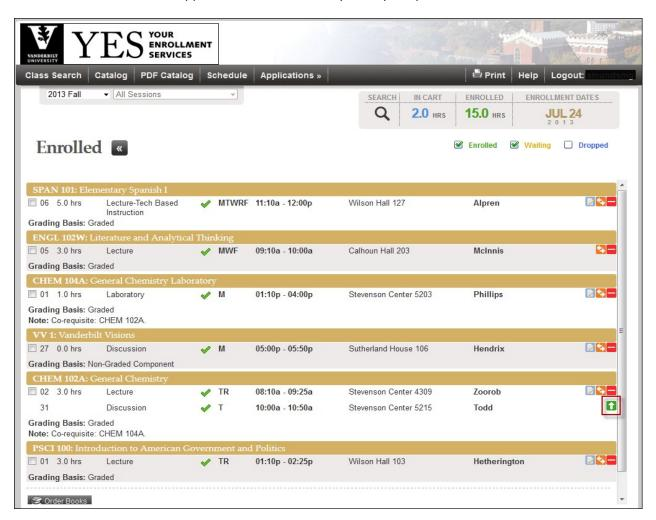
YES User Guide

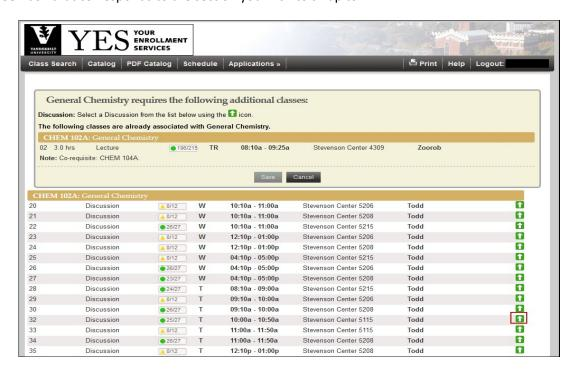
Swap an Associated Component

Students have the option to change the discussion section (or other course component) of a course without being required to drop the lecture. You may only swap to an open section.

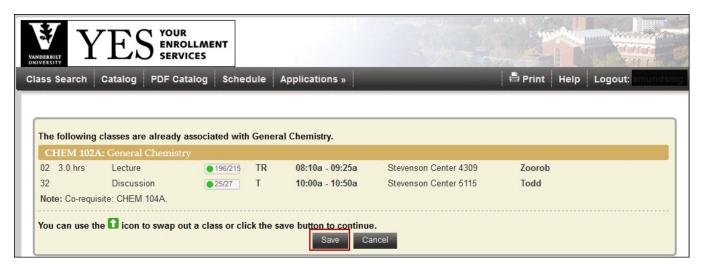
1. Go to your *Enrolled* classes and look for the class with an associated component. A green box with a white arrow appears next to the course you may swap.



2. Click on the green box to bring up a list of all available sections to choose from. Click on the green box that corresponds to the section you wish to swap to.



3. Click the Save button to swap the Discussion section



YES will take you to your Enrolled classes, displaying the updated discussion section.

