

YES User Guide

Degree Audit – School of Nursing

Contents

Degree Audit Variances	lavigating the Degree Audit
Refreshing the Degree Audit5	
Academic Options	Academic Options
·	Course Options



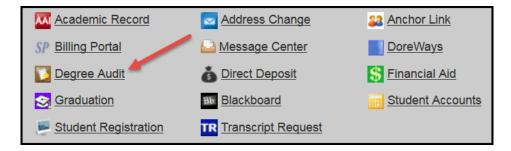
YES User Guide

Degree Audit – School of Nursing

The degree audit is an online tool that allows students, advisers, and administrators to track students' academic progress toward completion of degree requirements. The audit is available through the YES suite of applications.

Navigating the Degree Audit

- 1. Log in to YES using your VUnetID and e-password: yes.vanderbilt.edu.
- 2. On the student landing page, click "Degree Audit."



- 3. The undergraduate degree audit will appear. Carefully read the Degree Audit Disclaimer and click Accept.
 - Disclaimer: "Degree audits are for advisory purposes only and do not certify progress in the
 degree. Please refer to the appropriate school catalog as the authoritative document governing
 degree requirements. The student, in consultation with the adviser, should carefully review both
 sources."
 - Message about in progress courses: "NOTE: The audit assumes the successful completion of
 enrolled classes; classes in progress display as 'satisfied' in the audit. Students and their advisers
 should check the audit carefully before concluding that a distributional or major requirement has
 been completed."
- 4. In the top, right-hand corner of the audit, you can see the date that the current report was generated. [Audits are automatically refreshed on a weekly basis. When registration changes are made, audits are refreshed overnight. In addition, audits can be refreshed on-demand by students, advisers, and administrators (see below).]

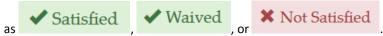





YES User Guide

Degree Audit - School of Nursing

5. The degree audit view defaults to a top-level summary of the degree requirements. Requirements appear



Default view for a student in the Doctor of Nursing Practice program.



6. Click to see details about all requirements or click on the individual rows to expand the selection.



Click on the individual rows to collapse expanded selections, or click top-level summary view.

Collapse All to return to the



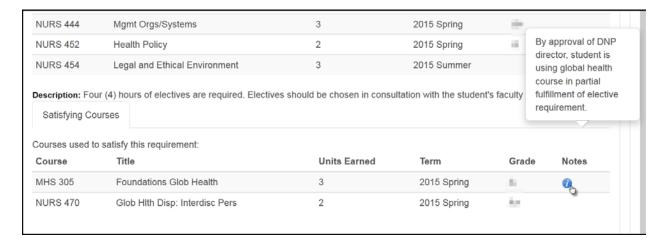
YES User Guide

Degree Audit - School of Nursing

Degree Audit Variances

Should an exception to the prescribed requirements be granted for an individual student, a variance can be posted to the degree audit.

In the screen shot below, the DNP director has approved the student to use MHS 305 as an elective.






YES User Guide

Degree Audit - School of Nursing

Refreshing the Degree Audit

Audits are automatically refreshed on a weekly basis. When registration changes or changes to major/minor declarations are made, audits are refreshed overnight. Students, advisers, and administrators also have the ability to refresh audits on-demand. Please Note: Unless changes have been made to your academic record (registration, major/minor declaration, etc.), you will not see any changes to the degree audit.

1. Click on Refresh My Audits at the top of the page.



2. It may take some time for the audit to refresh. The refresh will still continue if you navigate to a different application or even if you log out of YES.





YES User Guide

Degree Audit - School of Nursing

What-If Audits

What-If audits allow students, advisers, and administrators to create potential scenarios for additional or different degree requirements and to see how students could meet those requirements based on in-progress and completed courses (Academic Options), as well as courses in the student's planner (Course Options). Academic Options and Course Options can be utilized in the What-If audit both together and separately. **NOTE:** Courses must be tagged with a term in your planner in order to utilize them in the What-If audit. For help with the Academic Planner, please see the user guide: http://registrar.vanderbilt.edu/cms/wp-content/files/YES-User-Guide-Catalog-and-Planner.pdf.

Disclaimer: "The What-If audit is for hypothetical planning purposes only. Courses, classes, majors, minors, and concentrations may or may not be offered and may have additional stipulations for entry. Please refer to the appropriate school catalog as the authoritative document governing degree requirements."

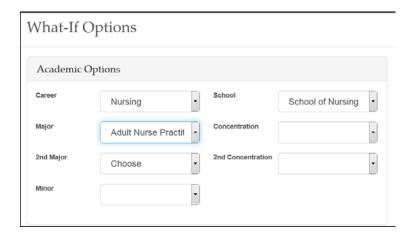
Academic Options

1. From the degree audit, select the What-If tab.

What-If Options



- 2. Click on
- 3. The What-If Options pop-up box will appear. It defaults to show the student's current career and school, plus any majors/concentrations the student has declared. The sample below shows a student in the School of Nursing with a major in Adult Nurse Practitioner/Forensic Nursing.



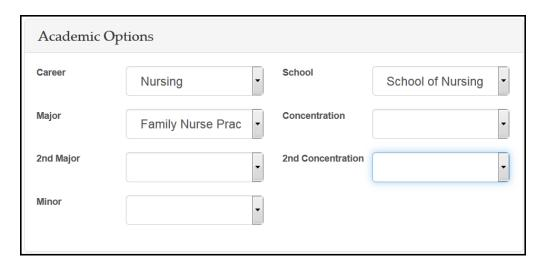


University Registrar

YES User Guide

Degree Audit - School of Nursing

4. Click the drop-down menus under Academic Options to add or change career and school (if applicable), major, concentration, etc. The What-If audit below shows the options for a student in the School of Nursing who would like to see how he or she has satisfied a major in the Family Nurse Practitioner program.



5. Click Submit

6. It may take some time for the audit to refresh. The refresh will still continue if you navigate to a different application or even if you log out of YES.

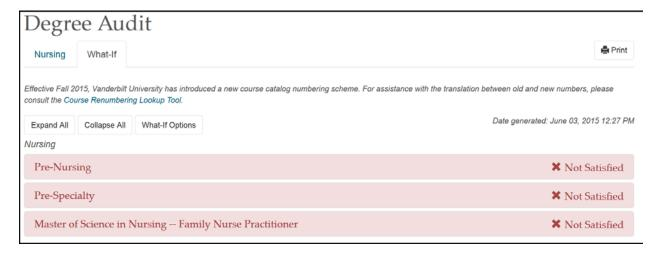




YES User Guide

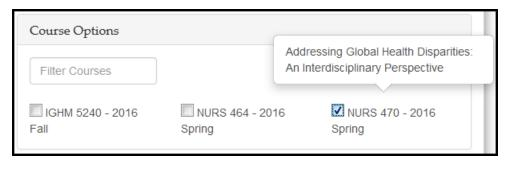
Degree Audit - School of Nursing

The What-If audit will default to the same high-level view and can be navigated in the same manner as the regular audit. This audit will remain under the What-If tab until you request a new one.



Course Options

- Ensure that the courses in the student's <u>Academic Planner</u> are tagged with term information. (The term is necessary in order for the audit to reflect the correct course information.) For help with the Academic Planner, please see the user guide: http://registrar.vanderbilt.edu/cms/wp-content/files/YES-User-Guide-Catalog-and-Planner.pdf.
- 2. From the Course Options section, select the courses to be considered in the What-If audit.



3. Click Submit



YES User Guide

Degree Audit - School of Nursing

4. The icon indicates a What-If course in the audit.

